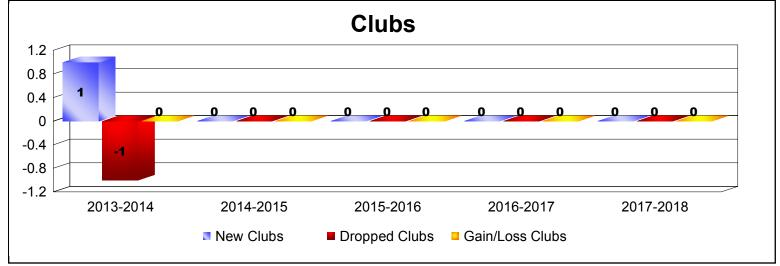
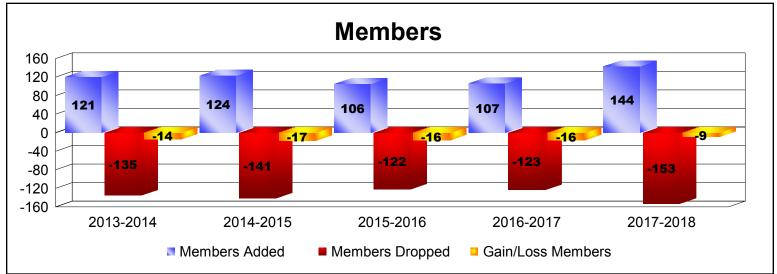
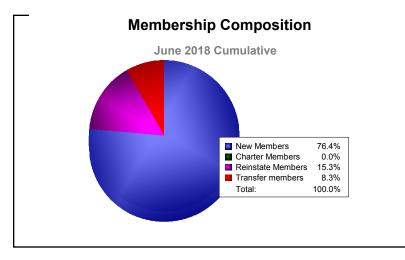
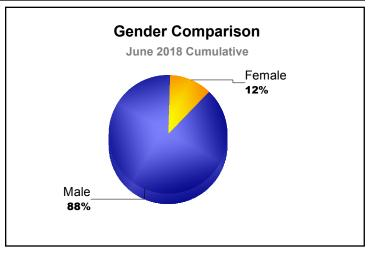
District 110CW As of June 2018 Cumulative

Year	New Clubs	Dropped Clubs	Gain/ Loss Clubs	New Members	Charter Members	Reinstate Members	Transfer Members	Total Member Added	Total Members Dropped	Gain/ Loss Members
2013-2014	1	-1	0	90	21	7	3	121	-135	-14
2014-2015	0	0	0	112	0	10	2	124	-141	-17
2015-2016	0	0	0	96	0	8	2	106	-122	-16
2016-2017	0	0	0	96	0	6	5	107	-123	-16
2017-2018	0	0	0	110	0	22	12	144	-153	-9
Average	0	0	0	101	4	11	5	120	-135	-14









MBR0065 Page 1 of 1 8/27/2018 9:22:34AM